

HM11-T/TB HM145 Hot N HM146 Hot N

Hot Melt Case Sealers



for more details:



HM11-T automatic hot melt carton sealer.

HM11-T is an automatic case sealer with side drive belts and manual adjustment. It is designed to seal with Hot Melt glue the top of boxes of the same size.

The box, coming from a filling stationwith the bottom flaps sealed, is taken away by drive belts toward the machine where injectors dispense 4 strips of Hot Melt glue. A system of flap compression rollers provides the proper pressure on top flaps of boxes.

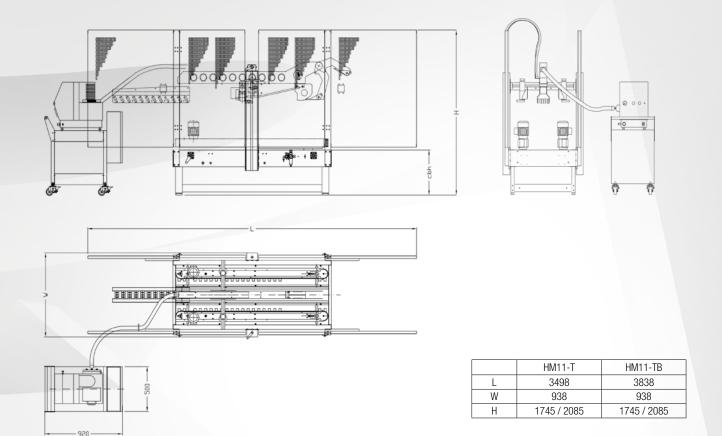
The Hot Melt case sealer doesn't require the presence of an operator except for the glue adjustments and feeding. It is equipped with safety panels to prevent an operator from coming in contact with moving or hot parts.

HM11-TB automatic hot melt carton sealer.

HM11-TB is an automatic case sealer with side drive belts and manual adjustment. It is designed to seal with Hot Melt glue the top and bottom of boxes of the same size.

The box, coming from a filling station with the bottom flaps sealed, is taken away by drive belts toward the machine where injectors dispense 4 strips of Hot Melt glue. A system of flap compression rollers provides the proper pressure on top and bottom flaps of boxes.

The Hot Melt case sealer doesn't require the presence of an operator except for the glue adjustments and feeding. It is equipped with safety panels to prevent an operator from coming in contact with moving or hot parts.



Key Features

- Manual adjustment on the different box sizes (width,height,length) by handles
- Side drive belts (2 x 75 mm width each)
- 2 x Motors kW 0,18 each

HM11-T:

- The top glue dispensing applicator dispenses the glue on the top flaps while boxes pass through the machine before the top flps folding

HM11-TB:

- The top & bottom glue dispensing applicator dispenses the glue on the top and bottom flaps while boxes pass through the machine before the top flaps folding
- ROBATECH[®] Hot Melt glue dispenser on an external carriage with casters equipped with 5 Kg tank, tube and glue applicator included (other brands on request))
- The glue dispenser adjusts glue temperature & volume
- Storing of sealing programs
- Timer setting to allow pre-heating adjustment
- Box dimensions adjustment
- Side safety protections with stop emergency button and switches to disconnect electric & pneumatic circuits
- Control panel equipped with: main switch start, stop button, stop emergency button and photocells to control glued boxes passing
- Machine controlled by PLC



HM11-T/TB

HM11-T and HM11-TB are automatic case sealers with side drive belts and manual adjustment. They are designed to seal with Hot Melt glue the top and bottom of boxes of the same size.

The box, coming from a filling station with the bottom flaps sealed, is taken away by drive belts toward the machine where injectors dispense 4 strips of Hot Melt glue. A system of flap compression rollers provides the proper pressure on top and bottom flaps of boxes.

The Hot Melt case sealers don't require the presence of an operator except for the glue adjustments and feeding. They are equipped with safety panels to prevent an operator from coming in contact with moving or hot parts.



Folding system of bottom flaps (only HM11-TB)



Optional touchscreen panel





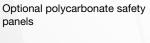


Upper Hot Melt glue dispensing applicator



for more details:





HM145/146

HM145/146

front view of DX model

HM145 and HM146 are automatic case erectors with side drive belts and manual adjustment. They are designed to seal with Hot Melt glue the bottom of boxes. The operator, after having filled the box storage with boxes and adjusted the machine, turns "On" switch. The machine automatically takes a box from the boxes storage. A carriage drags the box which is automatically opened by a box-opener lever. Then the box is taken away by a second carriage through side drive belts to start the folding operations.

HARLEN M.

TTTTTTTTTT inth 1111

111

111124

I REAL PROPERTY IN COMPANY

A CONTRACTOR OF TENE

ALL DO. THE R. P. LEWIS CO., LANSING MICH.

INTER


HIRI



0

HM145/146 boxes storage view DX model

Detail of folding system of the bottom flaps





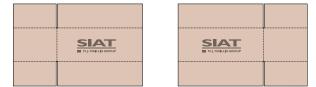
Key features of HM145:

- Box storage for 150 boxes
- Box storage available on left side (SX) or right side (DX)
- 2 carriages activated by a pneumatic system with suction cups to take cartons from the boxes storage, to fold and to take them away by drive belts (2 x Motors kW 0,55 each) for the bottom flaps folding & sealing with Hot Melt glue
- ROBATECH® Hot Melt glue dispenser positioned on an external carriage with casters (other brands on request)
- VENTURI® vacuum system
- Control panel equipped with: box counter box timer, low box storage alarm, glue end alarm, full line alarm after the machine
- Safety protections with switches to disconnect electric and pneumatic circuits if opened
- Machine controlled by PLC

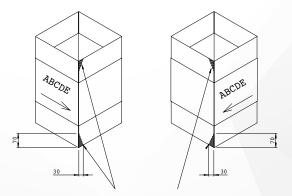
Key features of HM146:

- Box storage for 150 boxes
- Box storage available on left side (SX) or right side (DX)
- 2 carriages activated by a pneumatic system with suction cups to take cartons from the boxes storage, to fold and to take them away by drive belts (2 x Motors kW 0,55 each) for the bottom flaps folding & sealing with Hot Melt glue
- ROBATECH[®] Hot Melt glue dispenser positioned on an external carriage with casters (other brands on request)
- VENTURI® vacuum system
- Control panel equipped with: box counter box timer, low box storage alarm, glue end alarm, full line alarm after the machine
- Safety protections with switches to disconnect electric & pneumatic circuits if opened
- Machine controlled by PLC

How to choose between a right hand and a left hand machine when using printed boxes



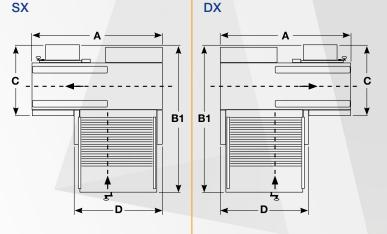
Modifications to be done on the squared boxes



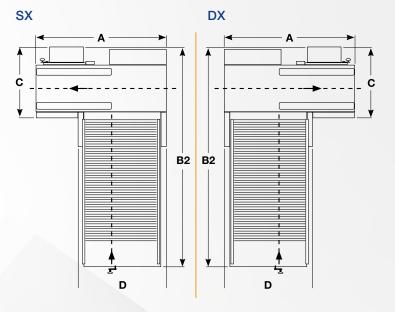
Overall machine dimensions with standard or optional extended box storage

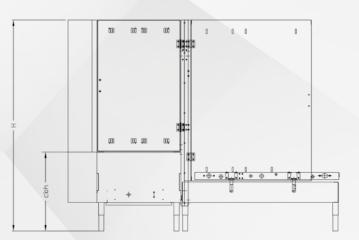
	HM145	HM146					
A	3110	3280					
B1	2290	2290					
B2	3290	3290					
С	1002	1020					
D	1317	1320					
Н	1790 / 1890	1790 / 1890					

Standard box storage capacity: 80 ÷ 150 boxes according to thickness.



Extended box storage capacity: 160 ÷ 300 boxes according to thickness.







 Machine dimensions Dimensioni macchina Machinemessungen Dimensions machine Dimensiones de máquin.

Dimensiones de máquina			> HM11-T/TB			> HM145			> HM146				
Size / Weigth	Kg.		LxWxH		Min.	Max		Min.	Max		Min.	Max	
packaging	Kg.	\searrow		Н	1745	2085	н	1790	1890	н	1790	1890	
> HM11-T	255	350	270x120x213	cbh	485	825	cbh	545	645	cbh	545	645	
> HM11-TB	420	550	305x120x213	AC 77	505	005	10.100	005	705	40.100	005	705	
> HM145	780	1000	310x235x265	AS 77	585	925	AS 109	665	765	AS 109	665	765	
> HM146	830	1050	330x235x265	AS 80	685	1025	AS 80	n.a.	n.a.	AS 80	n.a.	n.a.	

Box dimensions Dimensioni delle scatole	\sim	> HM11-T	> HM11-TB			> HN	1145		> HM146				
Kartonabmessungen Dimensions des boîtes													
Dimensiones de cajas	h	Min.	Max 600		Min. 200	Max 500		Min. 200	Max 560		Min. 300	Max 600	
			500			500						400	
	W	w 150 h 150	500	w h	150 150	500	w h	150 200	350 450	w h	200 200	400	
Production capacity		> HM11-T	Dap		11 TD	Dab		M1 45	Dah		M1 46	Dab	
Capacità di produzione Produktionskapazität		> HM11-T Bph Max pcs.* 1200		> HM11-TB Bph Max pcs.* 1000		> HM145 Max pcs.*		Bph 500	> HM14 Max pcs		Bph 400		
Capacité de production Capacidad de producción		* Always based on	ı shorter manaç	geable box									
Air consumption Consumo aria		> HM11-T NL.		HM11-TB NL.		> HM145		NL.	> HM146		NL.		
Luftverbrauch Consommation d'air		Cycle	2,1	Cycle		2,2	Сус	-	12	Cycle		12	
Consumo de aire		from 5,5 bar		0,00		_,_	0,0						
		> HM11-T		> HM1	1-TB		> HN	1145		> HN	1146		
	(°Č))	380/400V - 50Hz - 3F 440V - 60Hz - 3F		380/400V - 50Hz - 3F 440V - 60Hz - 3F			380/400V - 50Hz - 3F 440V - 60Hz - 3F				380/400V - 50Hz - 3I 440V - 60Hz - 3F		
		Amps	1,33	Amps		1,33	Am	os	3,93	Am	os	3,93	
		Power kW	0,36	Powe		0,36	Pov	/er kW	1,11	Pov	ver kW	1,11	
Standard voltage Voltaggio standard		Phase	3Ph+PE	Phase	9	3Ph+PE	Pha	se	3Ph+PE	Pha	se	3Ph+P	
Standardspannung Tension standard Voltaje estándar		> Robatech	[®] Hot-Melt	applica	ator	(other brai	nds or	n reque	st)				
	a	380/400V - 50Hz - 3F 440V - 60Hz - 3F		380/400V - 50Hz - 3F			380/400V - 50Hz - 3F 440V - 60Hz - 3F			380/400V - 50Hz - 3 440V - 60Hz - 3F			
				440V - 60Hz - 3F									
	500	Amps	5,2	Amps	;	6	Am	OS	4,5	Am	os	4,5	
		Power kW	2,37	Powe	r kW	2,56	Pov	/er kW	2,24	Pov	ver kW	2,24	
		Phase	3Ph+N+PE	Phase	9	3Ph+N+PE	Pha	se	3Ph+N+PE	Pha	se	3Ph+N+I	
Optionals Higher I Accessori Set gan Zübehor Höhere Accessories Pieds p Accessorios Patas n		uote hen ettes	> AS109 Casters Set ruo Rädche Roulette Ruedas	te en es	c	RG Roller con Piani a ru Rollenbal Plans à rr Rodillos I	illi hnen ouleau		Rullie Ausz Con	ndabl era es ziehba voyeu	R e conve <u>i</u> tensibile re rollen r extens ktensible	bahnen ible	



SIAT S.p.A.

Via Puecher, 22 - 22078 Turate (CO) Italy Tel +39.02.964951 • Fax +39.02.9689727 www.siat.com • siat@siat.com www.zen-arte.it